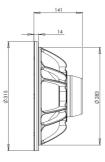


12NDL76

LF Drivers - 12.0 Inches



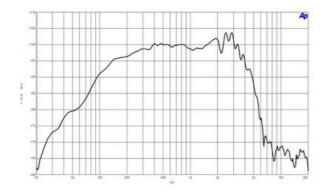


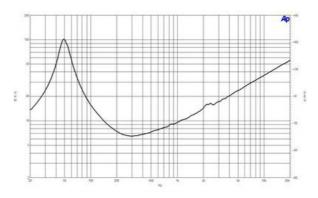


- 800 W continuous program power capacity
- 76 mm (3 in) aluminium voice coil
- 50 2000 Hz response100 dB sensitivity
- Neodymium magnet allows a very light yet powerful motor assembly
- Ventilated voice coil gap for reduced power compression



LF Drivers- 12.0 Inches





SPECIFICATIONS

Nominal diameter	320 mm (12.0 in)
Nominal impedance	8 Ω
Minimum impedance	6.2 Ω
Nominal power handling ¹	400 W
Continuous power handling ²	800 W
Sensitivity (1W/1m) ³	100.0 dB
Frequency range	50 - 2000 Hz
Voice coil diameter	76 mm (3.0 in)
Winding material	Aluminium
Former material	Glass Fibre
Winding depth	19 mm (0.75 in)
Magnetic gap depth	10 mm (0.4 in)
Flux density	1.25 T

DESIGN

Surround shape	Double Roll
Cone shape	Exponential
Magnet material	Neodymium Inside Slug
Spider	Single
Pole design	Straight Pole
Woofer cone treatment WP Waterproof Front Side	
Recommended enclosu	re $42.0 \text{ dm}^3 (1.48 \text{ ft}^3)$
Recommended tuning	65 Hz

PARAMETERS⁴

50 Hz
5.3 Ω
0.21
4.2
0.2
73.0 dm ³ (2.5 ft ³)
522.0 cm ² (80.9 in ²)
4.3 %
7.0 mm
6.5 mm
53 g
20.1 Txm
1.0 mH
238 Hz

MOUNTING AND SHIPPING INFO

Overall diameter	315 mm (12.4 in)	
Bolt circle diameter	298 mm (11.7 in)	
Baffle cutout diameter	283.0 mm (11.1 in)	
Depth	141 mm (5.5 in)	
Flange and gasket thickne	ss 14 mm (0.55 in)	
Air volume occupied by driver2.5 dm ³ (0.08 ft ³)		
Net weight	3.9 kg (8.6 lb)	
Shipping units	1	
Shipping weight	4.5 kg (9.9 lb)	
Shipping box 340x340x170 m	m (13.4x13.4x6.7 in)	

SERVICE KIT

RCK12NDL768

Double Roll

 ² hours test made with continuous pink noise signal (6 dB crest factor) within the range Fs-10Fs. Power calculated on rated minimum impedance. Loudspeaker in free air.
 Power on Continuous Program is defined as 3 dB greater than the Nominal rating.
 Applied RMS Voltage is set to 2.83 V for 8 ohms Nominal Impedance.
 Thiele-Small parameters are measured after a high level 20 Hz sine wave preconditioning test.